CB Series

Communicating Bathroom Control Switches



SDC's CB series communicating bathroom control switches are

designed for a common single bathroom shared by two patient rooms or dormitory rooms. They provide privacy with emergency access override when occupied, while ensuring that both doors are unlocked when unoccupied.

SDC's CBP series communicating bathroom control packages

combine CB series control switches into pre-spec'd mortise, cylindrical or electromagnetic lock system solutions. One part number covers it all.*

* For more information about SDC's CBP series of communicating bathroom packages, see related products.





CB401-AU CB402-AU

CB401-B CB402-B



CB701 CB702

MODELS

CB401-AU System Activation Push Button, Alternate Action (AA) On/Off

CB402-AU System Activation Push Button, Momentary (MO)

CB401-B Emergency Access Push Button, , Alternate Action (AA) On/Off

CB402-B Emergency Access Push Button, Momentary (MO)

CB701 Emergency Access Key Switch, Alternate Action (AA) On/Off

CB702 Emergency Access Key Switch, Momentary (MO)

🔇 STANDARD FEATURES

• Tamper-resistant spanner screws

SYSTEM ACTIVATION SWITCHES ONLY

• Simultaneously lock and unlock doors to a shared room for privacy

EMERGENCY ACCESS SWITCHES ONLY

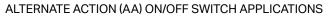
- Emergency release for facility staff
- Emergency release from fire life safety panel input





APPLICATIONS

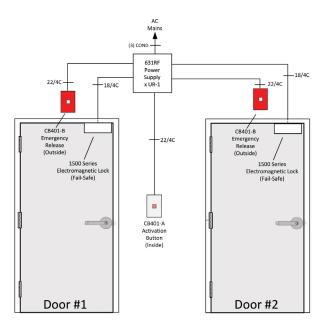
For a common single bathroom shared by two patient rooms or dormitory rooms. The system activation switches control privacy and ensure that both doors are locked only when the bathroom is occupied and unlocked when the bathroom is not occupied. The emergency access switches release locks allowing access to facility staff in emergency situations. Additionally, emergency access switches should be wired into the onsite fire life saftey panel to also release locks in the event of an emergency.



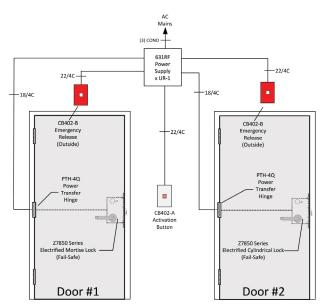
Where the doors of the shared room are secured with elecromagnetic locks, the CB401 and CB701 maintained switches are most commonly utilized.

MOMENTARY (MO) SWITCH APPLICATIONS

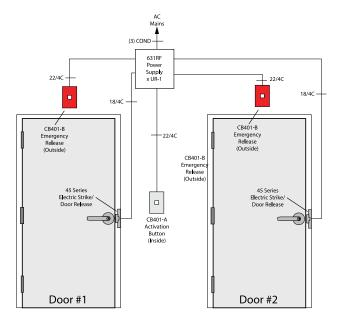
Where the doors of the shared room are secured by electrified locksets or electric strikes, the CB402 and CB702 momentary switches are most commonly utilized.



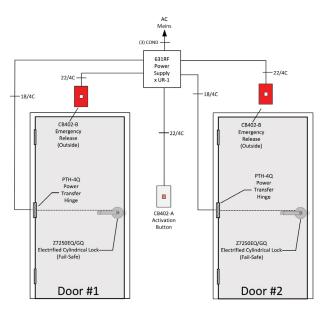
ELECTROMAGNETIC LOCK ALTERNATE ACTION (AA) ON/OFF SWITCH APPLICATION



ELECTRIFIED MORTISE LOCKSET MOMENTARY (MO) SWITCH APPLICATION



ELECTRIC STRIKE MOMENTARY (MO) SWITCH APPLICATION



ELECTRIFIED CYLINDRICAL LOCKSET MOMENTARY (MO) SWITCH APPLICATION



the lock behind the system Security Door Controls

SPECIFICATIONS

	CB401-AU	CB402-AU	CB401-B	CB402-B	CB701	CB702
Faceplate	20 Guage	20 Guage	20 Guage	20 Guage	20 Guage	20 Guage
	Stainless Steel	Stainless Steel	Stainless Steel	Stainless Steel	Stainless Steel	Stainless Steel
Finish	630 Dull Stainless	630 Dull Stainless	Red	Red	Red	Red
Signage	BATHROOM LOCK	BATHROOMLOCK	EMERGENCY RELEASE	EMERGENCY RELEASE	EMERGENCY RELEASE	EMERGENCY RELEASE
	BOTH DOORS MUST	BOTH DOORS MUST	PUSH TO UNLOCK	PUSH TO UNLOCK	TURN KEY TO UNLOCK	TURN KEY TO UNLOCK
	BE CLOSED TO LOCK	BE CLOSED TO LOCK	DOOR	DOOR	DOOR	DOOR
	PUSH TO LOCK OR	PUSH TO LOCK OR				
	UNLOCK	UNLOCK				
	LIGHT ON DOOR	LIGHT ON DOOR				
	LOCKED	LOCKED				
Activation	Push Button	Push Button	Push Button	Push Button	Keyswitch	Keyswitch
System Role	System Activation	System Activation	Emergency Access	Emergency Access	Emergency Access	Emergency Acces
Wire Leads	7"	7"	7"	7"	7″	7″
	22 AWG	22 AWG	22 AWG	22 AWG	22 AWG	22 AWG
Weight	1.5 lbs	1.5 lbs	1.5 lbs	1.5 lbs	1.5 lbs	1.5 lbs
Input	12/24 VDC ± 10%	12/24 VDC ± 10%	12/24 VDC ± 10%	12/24 VDC ± 10%	12/24 VDC ± 10%	12/24 VDC ± 10%
Contact	SPDT	SPDT	SPDT	SPDT	SPDT	SPDT
Rating	2 Amps @ 24 VDC Resistive	2 Amps @ 24 VDC Resistive	2 Amps @ 24 VDC Resistive	2 Amps @ 24 VDC Resistive	2 Amps @ 30 VDC Resistive	2 Amps @ 30 VDC Resistive
Туре	Alternate Action (AA) On/Off	Momentary (MO)	Alternate Action (AA) On/Off	Momentary (MO)	Alternate Action (AA) On/Off	Momentary (MO)

O HOW TO ORDER

FOLLOW STEPS FOR ORDERING

Designates optional step

1| SPECIFY MODEL

CB401-AU System Activation Push Button, Alternate Action (AA) On/Off

CB401-B* Emergency Access Push Button, , Alternate Action (AA) On/Off

CB701** Emergency Access Key Switch, Alternate Action (AA) On/Off

CB402-AU System Activation Push Button, Momentary (MO)

CB402-B* Emergency Access Push Button, Momentary (MO)

CB702** Emergency Access Key Switch, Momentary (MO)

* Two required in a system.

** Key cylinders not included, order separately. See related products.

STEP NUMBER:	1	
ORDERING EXAMPLE:	CB402-AU	



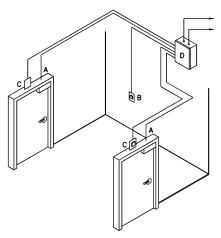
RELATED PRODUCTS

COMPATIBLE KEY CYLINDERS CYL-6KAQ Mortise Cylinder 6-Pin, 1¹/₈" Length, Keyed Alike CYL-6KDQ Mortise Cylinder, 6-Pin, 1¹/₈" Length, Keyed Different

COMMUNICATING BATHROOM PACKAGES

SDC's CBP series communicating bathroom control packages combine CB series control switches into prespec'd mortise, cylindrical or electromagnetic lock system solutions. One part number covers it all.

CLICK TO VIEW



Every shared bathroom package also includes a riser diagram, components list, method of operation and wiring diagram to help you determine the materials and installation

costs to complete your project bid.

PACKAGE COMPONENTS



(2) Electrified locking devices with built-in latch status or door position status (mortise, cylindrical or electromagnetic)

- (1) System activation push button switch (CB400-A)
- (2) Emergency access push button switches (CB400-B)
- (1) 1.5 Amp power supply with universal relay (631RFXUR1)
- (2) Power transfer hinges (PTH-4Q)*

* Not required, not included in electromagnetic packages.

MORTISE LOCK PACKAGES

CBP-ME-78 Solenoid controlled locksets with eclipse trim (Z7850LQDE)

CBP-MG-78 Solenoid controlled locksets with galaxy trim (Z7850LQDG)

CYLINDRICAL LOCK PACKAGES CBP-CE-72 Solenoid controlled locksets with eclipse trim (Z7250EQ)

CBP-CG-72 Solenoid controlled locksets with galaxy trim (Z7250GQ)

ELECTROMAGNETIC LOCK PACKAGES

CBP-EM-81 650lb holding force (1581VD) CBP-EM-71 1200lb holding force (1571VD) CBP-EM-11 1650lb holding force (1511VD)



the lock behind the system

© 2021 Security Door Controls